POWER AND PERFORMANCE IN A COMPACT EXCAVATOR. AND THE LARGEST CAB IN ITS CLASS.

When the space is tight, and the job is challenging, send in the new KX027-4. It's a compact excavator that doesn't compromise on power and performance, giving you ability to get in, dig deep, and get out again with remarkable ease and efficiency. It's also supremely comfortable, with the biggest cab in its class, to let you work in comfort all day long. And now you have two models to choose from: the Standard model that's ideal for general excavation jobs, and the High-Spec model for maximum versatility and performance on any job.



SUPERIOR PERFORMANCE

There's nothing compact about the KX027-4's performance. From the rugged Kubota-built engine to the powerful digging force and simultaneous operation of the boom, arm, bucket, and swivel, the KX027-4 provides impressive performance for its size. The High-Spec model also offers AUX oil flow with proportional flow control and Auto shift for even greater versatility and performance.

AUX oil flow with proportional flow control

(High-Spec model only)

Thumb-operated switches provide quick and easy proportional flow control for AUX1 and AUX2.







Simultaneous operation of four functions

When the simultaneous operation of the boom, arm, bucket, and swivel are required, two variable pumps will distribute an accurate amount of oil flow to each actuator according to the lever stroke. This process enables continuous high performance digging and dozing.

Auto shift (High-Spec model only)

The auto shift system enables automatic travel shift from high to low depending on traction effort and terrain. This gives smoother operations when dozing and turning.

Powerful digging force

The KX027-4 delivers an impressive bucket digging force. Its powerful and well-balanced arm and bucket allow the operator to dig fast, deep and more efficiently even in the toughest conditions. It offers power in conjunction with excellent stability.





1. Kubota original engine

The KX027-4 is powered by Kubota's tough and reliable engine. Engineered with the power to maximise digging and lifting performance, it also delivers minimised noise and vibration, meeting all current engine emission regulations.

2. Easy transportation

Just 2,590 kg in weight (with cabin), the KX027-4 can be quickly and easily loaded on a truck or a 3.5-tonne trailer to get to the job site. Four tie down points on the upper frame help to ensure safe and convenient transportation.

Compact machine width

The 1400 mm track width provides all the stability needed to achieve any task, while being narrow enough to operate in places where space is restricted.

COMFORTABLE INTERIOR

Step into the biggest cab in its class and settle in for hours of comfort, convenience, and efficiency. The KX027-4's wide and relaxing cab offers all of the functions and amenities you need to keep you working in comfort all day long, including excellent visibility, easy-open front slide window, a relaxing adjustable suspension seat, and a new forward-mounted intuitive panel for better visibility.



Relaxing suspension seat

The KX027-4's supremely comfortable reclining suspension seat helps you work longer with less strain and fatigue. The seat also offers weight compensation and adjustable wrist rests.

Bigger cabin interior

With the largest cab in its class, the KX027-4 offers a generous amount of foot space for improved comfort, as well as a tall and wide door to facilitate faster and easier entry and exit from the cab.



COMFORTABLE INTERIOR

1. Excellent visibility

To help you perform jobs more efficiently and safely, the KX027-4's cabin offers an expansive field of vision that increases your environment awareness. The extra front and back visibility from the ground allows you to take on delicate tasks in tight spaces easier, and minimises the risks to people or objects. Moreover, all boom hydraulic hoses have been enclosed within the boom to reduce their damage so they can remain durable over the long term, and to enhance your field of vision so you can better concentrate on the job.

2. Easy-open front slide window

Unlike many excavator windows, the front glass window of the KX027-4 opens with ease. Just flip the latches on the window sides and slide it up. A gas-assist mechanism makes this action almost effortless.







- A Fuel level gauge
- B Water temperature gauge
- C Warning lamps (overheating, hydraulic, battery)
- D LCD display (time, hour, rpm)

3. Intuitive panel

Following the excellence of Kubota's Control System, the intuitive panel puts convenience at the operator's fingertips. The user-friendly intuitive panel is positioned to the front right corner of the operator for better visibility, and features one-touch button operation to view the time, hour meter and tachometer. Programming of the anti-theft keys can also be easily performed with the intuitive panel. With easy access, simple settings, easy-to-read indicators and alerts, you'll always be aware of the excavator's functioning status.

Time

15:00





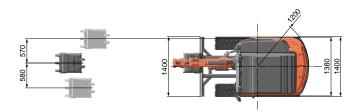
Diagnosis function

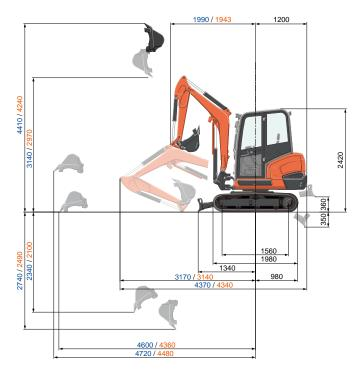
The diagnosis function monitors the KX027-4's condition and automatically alerts you in case of an emergency with warning lamps and code numbers such as for overheating, hydraulic problems or low battery.

SPECIFICATIONS

Model KX027-4								
Machine weight*1			abin / Canopy kg			2590 / 2520		
Operating weight*2			abin / Canopy kg			2665 / 2595		
	Model		V1505-E4					
Engine	Туре					Water-cooled, diesel engine E-TVCS (Economical, ecological type)		
	Output IS	Output ISO924			PS/rpm	23.8 / 2250		
	Output 130				kW/rpm	17.5 / 2250		
	Number o	cylir	4					
	Bore x Str	oke	78 × 78.4					
	Displacem	ent	1498					
	Overall wi	dth	1400					
	Overall he	ight (2420 / 2420					
	Overall leng	jth (13	4370					
Dimension	Ground cl	earar	nce		mm	300		
Dimensions	Dozer size	(wic	th × hei	ght)	mm	1400 × 300		
	Rubber sh	oe w	300					
	Minimum f		1580 / 1850					
	Boom swi	deg	77 / 57					
			P1, P2			Variable displacement pump		
	P1, P2		Flow rate ℓ/min			29.3 × 2		
			Hydraulic pressure MPa (kgf/cm²)			22.5 (230)		
	P3		P3			Gear type		
			Flow rate ℓ/min			18.0		
			Hydraulic pressure MPa (kgf/cm²)			17.2 (175)		
Hydraulic	A 'I' (AI	12/42	Flow rate ℓ/min			47.3		
System	Auxiliary (AL	IX1) -	Hydraulic pressure MPa (kgf/cm²)			22.5 (230)		
			Flow rat	е	ℓ/min	18.0		
	Auxiliary (AL	IX2) -	Hydrauli	ic pressure	MPa (kgf/cm²)	17.2 (175)		
	Max. digg	Max. digging force, arm kN (kgf)				12.9 (1320)		
	Max. digg				kN (kgf)	22.1 (2250)		
	Hydraulic	reser	34 / 51					
Max. travelling Speed (low / high) km/h						2.7 / 4.6		
Ground contact pressure (cabin / canopy) kPa (kgf/cm²)						24.7 (0.25) / 23.7 (0.24)		
Swivelling		rpm	9.8					
Fuel tank		48						
						76.5 / 93		
	Hand arm sy	stem	Digging	g / Levelling	m/s² RMS	<2.5 / <2.5		
Vibration*3	(ISO 5349-2:2001		Driving	/ Idling	m/s² RMS	<2.5 / <2.5		
· IDIGUOII	Whole body			g / Levelling	m/s² RMS	<0.5 / <0.5		
	(ISO 2631-1:1997)		Driving	/ Idling	m/s² RMS	<0.5 / <0.5		

WORKING RANGE






1300 mm arm 1050 mm arm Unit: mm

LIFTING CAPACITY

	Lifting point ra	dius (2m)	Lifting point radius (max.)	
Lift Point Height	Over-front (blade down)	Over-side	Over-front (blade down)	Over-side
1.5m	9.2 (0.94)	7.5 (0.77)	-	_
1.0m	12.3 (1.26)	7.0 (0.71)	5.0 (0.51)	2.6 (0.26)
0.5m	13.9 (1.42)	6.7 (0.68)	-	_
0m	14.1 (1.44)	6.6 (0.67)	_	_

Cabin, rubber vers	sion, 1050 mm arm		KIN (IOII)		
	Lifting point	radius (2m)	Lifting point radius (max.)		
Lift Point Height	Over-front (blade down)	Over-side	Over-front (blade down)	Over-side	
1.5m	10.9 (1.11)	7.3 (0.74)	-	_	
1.0m	-	-	5.5 (0.57)	2.8 (0.28)	
0.5m	-	_	_	_	
0m	13.7 (1.40)	6.6 (0.67)	_	_	

^{*}The lifting capacities are based on ISO 10567 and do not exceed 75% of the static tilt load of the machine or 87%



^{*} Working ranges are with Kubota standard bucket, without quick coupler.

* All images shown are for brochure purposes only.

When operating the excavator, wear clothing and equipment in accordance to local legal and safety regulations.

KUBOTA EUROPE S.A.S.

19 à 25, rue Jules Vercruysse Zone Industrielle - B.P. 50088 95101 Argenteuil Cedex France Téléphone: (33) 01 34 26 34 34 Télécopieur : (33) 01 34 26 34 99

KUBOTA (U.K.) LTD

Dormer Road, Thame, Oxfordshire, OX9 3UN, U.K.

Phone: 01844-268140 Fax: 01844-216685

KUBOTA Baumaschinen GmbH

Steinhauser Straße 100 D-66482 Zweibrücken Germany Telefon: (49) 0 63 32 - 487 - 312 Fax: (49) 0 63 32 - 487 - 101

^{*1} With 55 kg standard bucket ready for operation.

Machine weight includes 75 kg operator.
 These values are measured under specific conditions at maximum engine speed and can deviate, depending on the operating status

of the hydraulic lifting capacities of the machine.
**The excavator bucket, hook, sling and other lifting accessories are not included on this table.

^{*} Specifications are subject to change without notice for purpose of improvement.